

Performing Arts
Division Technical Support
Unit

Tsuen Wan Town Hall
72 Tai Ho Road
Tsuen Wan,
NT, HK
Phone
852-2414 0144
Fax
852-2414 8903

# **CONTACTS**

#### **Sharon CHOW**

Senior Manager (NTS) Venue Direct Line 852-2408 0660

#### Hilda KWAN

Manager (TWTH)
Operations
Direct Line
852-2492 2678
Email
hwnkwan@lcsd.gov.hk

## **Eric CHAN**

Resident Technical Manager (NTS) Direct Line 852-2406 2848 Email eytchan@lcsd.gov.hk

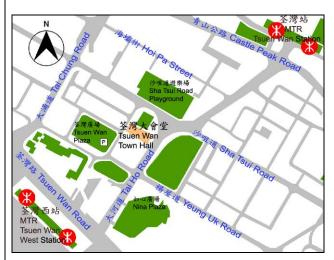
## **GENERAL SET-UP**

The Auditorium operates on a 'barewalls' touring policy. That is, all equipment is normally set-up and struck within the booking period. Hirers are reminded to allow sufficient preparation time to hang theatre masking, rig all overhead stage lighting and setup sound system. Check with our Resident Technical Manager for any other equipment and technical enquiry.

# **Tsuen Wan Town Hall - Auditorium FULL Technical Information**

V. 2024.02.08 Page 1 of 7







Tsuen Wan Town Hall Auditorium is a multipurpose town hall designed and fully equipped to stage Drama, Dance, Chinese Opera, Variety, Seminar, Concert and Recital.

## **DIRECTIONS**

#### MTR:

Tsuen Wan Line - Tsuen Wan Station, Exit A1

Tuen Ma Line - Tsuen Wan West Station, Exit A2 or E2

#### **Driving Route - From S to N:**

Route 3 via West Kowloon Highway > Route 5 exit 4B (Airport Express Station / Tsing Yi (N) / Tsuen Wan > Exit 11A (Tsuen Wan (E)) > Tsing Tsuen Road > Tsuen Kam Interchange 2<sup>nd</sup> exit > Tai Ho Road N > Sha Tsui Road > Yuen Tun Circuit

#### **Driving Route - From N to S:**

Route 9 Exit 25 (Shek Kong / Tsing Yi / Kowloon) > Tsuen Kam Interchange 5<sup>th</sup> exit > Tai Ho Road N > Sha Tsui Road > Yuen Tun Circuit

# **LOADING**

Dock Height: 0.8m Shutter Opening: 2.3m x 2.8m (W x H)

Loading bay available for vehicle under 11m only.

# **STAGE ENTRANCE**

Backstage entrance at Yuen Tun Circuit.

# **PARKING**

Permit required



V. 2024.02.08 Page 2 of 7

# **AUDITORIUM**



**Total Seating: 1420** 

Stalls: 1049 (including 10 wheelchair seats)

Balcony: 371

**Removable Seating** 

Pit (seats): 67

67 seats will be lost from Stalls Level Row A

& Row B for setting orchestra pit.

# CONCERT MODE (SOUND CANOPY LAYOUT) PROSCENIUM

Opening 18.90 x 9.04m (W x H)

**STAGE WIDTH** 

From Centre line to SR and SL wall (down stage) 9.23m
From Centre line to SR and SL wall (up stage) 5.15m
Back wall width 10.29m

STAGE DEPTH

Forestage edge at centre to back wall

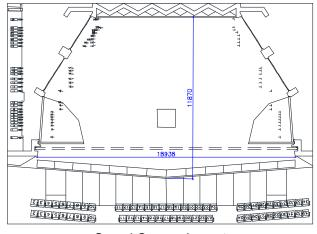
11.90m
Forestage edge at SL or SR to back wall

11.15m
Rear of Proscenium to back wall

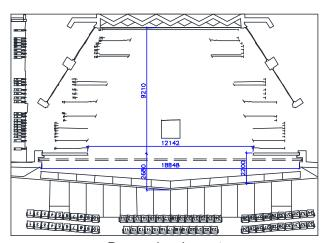
9.22m

**STAGE HEIGHT** 

Canopy proscenium opening9.04mEnclosed back wall6.87mAbove auditorium0.724m



Sound Canopy Layout



Proscenium Layout

# THEATRE MODE (PROSCENIUM LAYOUT) PROSCENIUM

Structural Opening

\* Adjustable proscenium opening with Teaser

12.10 x 5.80 - 6.80m (W x H)

V. 2024.02.08 Page 3 of 7

**STAGE WIDTH** 

From Centre line to SR counterweight frame 10.50m
From Centre line to SL wall 9.21m
Back wall width 10.29m

STAGE DEPTH

Proscenium panel to back wall

Proscenium panel to Centre stage edge

2.68m

Forestage edge to back wall

11.90m

**STAGE HEIGHT** 

From stage floor to under grid 17.10m
From stage floor to flying bars 16.13m
Above auditorium 0.724m

**ORCHESTRA PIT** 

Pit area 17.65 x 3.52 x 1.98 (W x D x H)

(approx. 62 m<sup>2</sup>)

Height to audience level 1.52m

Removal of 67 seats from rows A and B are essential upon using the pit. Pit setup provision with chairs, stools, music stands and music lights.

STAGE FLOOR

Flat Danish Oak wooden floor surface, No painting or nailing 500kg/m<sup>2</sup> SWL

Trap - located at downstage centre 1.33 x 1.33 x 2.23m (W x D x H)

SIDE STAGE

Limited area

**REAR STAGE** 

Not available

STORAGE SPACE

Limited area

**CROSSOVER** 

Back of the stage corridor

The stage fire shutter is treated as a safety curtain by FSD and cannot be obstructed by scenery, equipment or stage wagon in production.

RIGGING (For Theatre mode only)

House Curtain (Red) Variable speed

electric motor for travel or manual fly in-out

Flying System

Single purchase counterweights flying bars 25

Bar Diameter (double bar) 48mm

Bar Distance Refer to hanging plot for location and distance

Bar Length 17m to 10m, decreasing towards upstage

Standard Provision

Bar 2, 6, 13, 14, 19, 20 Lighting bars with 15A 3-pin sockets Bar 12 & 23 Black mid-curtain & rear-curtain

Bar 25 Cyclorama

Bar 3, 4, 7, 8, 11, 17, 21, 22, 24 Available spare bars

Capacity 250kg SWL

V. 2024.02.08 Page 4 of 7

STA	GF	FOU	IPMEI	TV
O 1 7			'	•

**Stage Drapery** 

Black Masking Legs 3 pairs Flat  $3.50 \times 8.50 \text{m}$  (W x H) 1 pairs Flat  $2.50 \times 8.50 \text{m}$ 

 Border
 2
 Flat
 17.00 x 3.50m

 1
 Flat
 17.00 x 2.70m

 Black Mid
 1 pairs
 Manual drive
 8.00 x 8.70m

Curtain

Black Rear 1 pairs Manual drive 5.80 x 8.70m Curtain

 White Cyclorama
 1
 Flat
 9.50 x 7.80m

 Black Gauze
 1
 Flat
 14.30 x 8.00m

Orchestral Riser Wenger Trouper

Aluminum frame platform. (No painting or nailing)

2.4 x 1.2m (W x L) 6 200mm (H) 2.4 x 1.2m (W x L) 6 410mm (H) 2.4 x 1.2m (W x L) 6 610mm (H)

**Choir Riser** (3 or 4 steps) 7 Wenger Tourmaster (for max. 90 people)

(4th step with railing upon request)

Musician Chair 90

Music Stand 95

Dance Floor (Black / Grey) 6 Harlequin 18 x 2m (W x D)

for dance performance only

(Please allow sufficient time to set up during booking period)

 Stage Carpet
 Red
 2
 5.91 x 4.27m (W x D)

 for Chinese Opera only
 Green
 2
 5.91 x 4.27m (W x D)

Music Instrument Concert Grand Piano 1 Steinway & Sons (incur extra charge)

Model D 1 Yamaha CF

Harp 1 Salvi Diana (incur extra charge)
Timpani 1 set of 4 Yamaha (incur extra charge)

Lift

Aerial lift 1 Genie AWP-30S DC, 10.80m (Max.)

Operated by competent person & prior approved by Stage Management Unit only

Stage Weight Available upon request

**DRESSING ROOM** 

At Upper Ground floor (UG/F)

D1 & D6 each for 25 - 30 persons D2- D5 each for 5 - 8 persons

All dressing rooms fitted with private toilet and shower.

Quick change facilities can be temporary arranged upon request.

Steamer can be loaned from the Stage Management Unit.



V. 2024.02.08 Page 5 of 7

<u>LIGHTING</u> Dimmer	ETC Sensor3 dimmer system. A total of 192 dimmers. 182 nos. of 3kW; 10 nos. of 5kW				
Control Board	ETC Gio, with full backup control facilities, controllable of maximum 4096 parameters, located in Lighting Control Room at rear of Balcony.				
House Light	Dimmable control in Lighting Control Room.				
Circuit	182 x 3kW and 10 x 5kW production lighting circuits, fixed wiring type, distributed at front of house, backstage & over stage. All channels are terminated to 15A socket outlets to British Standard.				
Additional Power	2 x 63A 3-phases, 1 x 100A 3-phases at side stage right for temporary use.  Connection must be conducted by a local registered electrical worker.				
	Hirer shall supply adequate circuit protective devices for all bring in electrical installation.				
	13A wall-mo	13A wall-mounted socket outlets at UK standard are provided on the stage.			
FOH Position	Lighting Bridge 1, 17.8m throw at 37 degree Lighting Bridge 2, 21.17m throw at 31 degree Lighting Bridge 3, 28.65m throw at 24 degree				
Profile	305W	ETC	Source 4 LED Series 3 Lustr 15/30°	50	Lx bridges and side slots
	750W 750W	ETC ETC	Source 4 15/30° Source 4 25/50	18 32	Side Lx Tower
	73000	EIO	30uice 4 23/30	32	
Fresnel	2kW	Robert Juliat	329 HF	34	O/H Lx bar
	1kW	Robert Juliat	310 HF	30	O/H Lx bar
LED Automated Lighting	900W	High End Systems	Solaframe 1000	6	Fixed installation above VIP Boxes
PARCAN	1kW 1kW	Strand Kupo	PAR 64 PAR 64	12 20	CP60, CP61 & CP62 lamps, 25 pcs each
Cyclorama light	200W	Altman	Spectra CYC 200 RGBA	6	O/H Lx bar
<b>Ground Row</b>	200W	Altman	Spectra CYC 200 RGBA	6	
Followspot	2.5kW	Robert Juliat	Aramis 1013+	2	Auditorium balcony
CYC Effect Light	2kW	Strand	Toccata EP	2	O/H Lx bar
Effect Disc			Fleecy clouds Storm clouds Rain Snow Flame Water	2 2 2 2 2 2	
Smoke Generator		Look Solutions	Viper NT (DMX controllable)	2	
Strobe Light		Martin	Atomic 3000 (DMX controllable)	2	

V. 2024.02.08 Page 6 of 7

UV Light	400W Gi	riven WOO	D 400	2			
Others	Side light tower			8			
	Tower equipmen	nt setup: 4 (top)	ETC Source 4 25/50°		2150mm*		
		3	ETC Source 4 25/50°		1580mm*		
		2	ETC Source 4 25/50°		1000mm*		
		1	ETC Source 4 25/50°		400mm*		
	* = Height the e	* = Height the equipment from the centre of lens to the floor					
	LED Music stand	d light		100			
	Portable screen	70" x	70"	1			
	Iris and Gobo Ho	older					

Supply of above equipment subject to availability on receipt of a lighting plan.

Equipment availability does vary slightly according to equipment conditions and maintenance. Check with Resident Technical Manager for any updates.

If technical preparation time is less than 2 hours in the booking period, hirer will be provided with basic lighting from available hung equipment only.

All brought-in "Electrical and Stage Lighting Equipment" to be used in LCSD PA venues, shall meet the requirements of "Code of Practice for Electricity (Wiring) Regulations (2020 Edition)". Please contact the venue management for any electrical safety concern. Website reference:

https://www.emsd.gov.hk/en/electricity\_safety/index.html

SOUND		
Sound System	Main Central Cluster:	
	d&b audiotechnik Yi8	2
	d&b audiotechnik Yi12	4
	Upper Main Speaker System:	
	d&b audiotechnik Vi8	3 (on each)
	d&b audiotechnik Bi6	2 (on each)
	Lower Main Speaker System:	
	d&b audiotechnik Vi8	4 (on each)
	d&b audiotechnik Bi6	2 (on each)
	d&b audiotechnik 21S-SUB	1 (on each)
	Front Fill Speaker:	
	d&b audiotechnik 4s	6
	Delay Fill Speaker for rear auditorium::	
	d&b audiotechnik Vi7p	1 (on each)
Main Control	Soundcraft Vi5000 digital mixing console:	
Console	Mono inputs	48
	Group/Auxiliary outputs	24
	Audio/VCA subgroup	16
	Matrix outputs	8
	Mono outputs	1
	Stereo groups outputs	1
Malanan Isana Ala Ilina		20 (
Microphone tie line	Each side of the stage	36 (on each)
	Orchestra pit	16
	Stage front	6
Microphone	AKG C414	4
	Crown PCC160	3
	DPA d:vote 4099	10
	Neumann KM184	4
	Neumann KM185	4
	Neumann KMR82i	4
	Neumann KMS105	2

V. 2024.02.08		Page 7 of 7
Wireless	Sennheiser MD421 MKII Shure Beta 52A Shure Beta 56A Shure Beta 57A Shure BetaA 87A Shure SM58 Sennheiser UHF EM3732-II Wireless Microphone	3 1 4 4 2 10 8 sets
Microphone Stage Monitor	System  Bodypack: SK5212-II UHF Handheld: SKM5200-II  Max. 8 units with a minimum booking of 2 session (inc	8 8 ur extra charge) 10 (7 group)
CD Player	Tascam CD-6010	2
CD Recorder	Tascam SS-CDR250N Tascam CD-RW901 MKII	2 2
DVD Player	Pioneer DVD DV-373-S	1
DVD Recorder	Panasonic DMR-EH59	1
Multimedia Projector	Panasonic PT-RQ35K (30,000 Lumens) with ET-D75LE30 zoom lens, permanent installation at the centre balcony	1 (incur extra charge)

**LED Surtitle Display Board** Computerised Surtitle System (incur extra charge)

Horizontal board (2pcs)

200 x 75cm (W x H))

English and/or Chinese Text

System will display in four lines per page

- 1. Surtitle input and stored as Microsoft Word or text (\*.doc, \*.docx, \*.txt) format
- 2. Locating horizontally on the both sides of the forestage, installation as requested
- 3. The control computer will be placed at the side stage or stall seats C38-39 for operation during performance.
- 4. To avoid causing disturbance to the audience, it is recommended to block stall seats C38 & C39

Video Streaming		4
System		
Camera	Panasonic AW-UE150K	
Remote Camera Controller	Panasonic AW-RP150	2
Video Switcher	BMD ATEM 4 M/E Broadcast Studio 4K	1
	BMD ATEM 1 M/E Advanced Panel	1
HDD Recorder	BMD HyperDeck Studio 4K Pro	8
SD Card Recorder	BMD Duplicator 4K	2

All the streaming equipment shall be controlled and monitored by professional personnel provided by hirer with sound knowledge in the video streaming system. Basic set up by venue staff only. Incur extra charge.

# COMMUNICATION

Stage manager control panel at stage left

Two channels intercom system for stage, lighting and sound

Paging and show relay system

Close Circuit TV system

Production desk can be set at the middle of the stalls upon request

Equipment availability does vary slightly according to equipment conditions and maintenance. Check with Resident Technical Manager for any updates.

All required equipment will be set-up & dismantle during the booking sessions; please allow adequate time for equipment set-up before and after performance or rehearsal.